

Made In Australia

Vistelle<sup>®</sup> is the high-gloss DIY wall panel to style your home with ease.



## DECORATIVE BATHROOM AND WALL PANELS



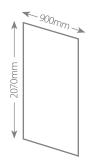


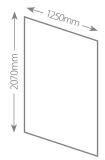
Vistelle<sup>®</sup> panels are easy to work with and can be installed rapidly over new or existing wall finishes.

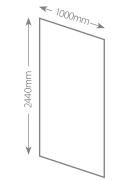
Why have a wall panel that is heavy, costly and can't be cut or shaped by you? Vistelle is lightweight, waterproof and can be easily cut, drilled and shaped with standard wood working tools.

Vistelle is a beautiful, high gloss alternative to tiles and glass. A single panel can be installed in a fraction of the time of tiles and is much more affordable than glass. Vistelle looks great in any room - not just bathrooms and comes with a 10 year indoor UV warranty.

### Vistelle - Styled by You!







## THE ENVIRONMENT AND VISTELLE

Vistelle is formulated to have as minimal impact on the environment as possible.



The Vistelle manufacturing process does not release any harmful emissions to the environment. Vistelle is hygienic and does not promote bacterial growth or transmission making it a safe and healthy choice for your home.

### CLEANING VISTELLE PANELS

Because Vistelle is user friendly and environmentally engineered we have created a surface that does not need harsh chemicals or effort to clean it.



With Vistelle, cleaning is simple. Best results are achieved by using a soft micro-fibre cloth or chamois with a nonabrasive soap or common household detergent in warm water.

A hard coated outer layer protects Vistelle shower / bathroom panels against scratches..

With Vistelle, soap scum, calcium build up, mould and bacteria can be simply wiped away – no need for harsh chemicals.

= Special Order Colours


#### Vistelle Item Numbers

		Salt	Tawny	Mist	Eclipse	Blush	Sky
	2070mm x 900mm x 4mm	4890448	4890449	4890452	4890450	4890453 🗖	4890451
	2070mm x 1250mm x 4mm	4890482	4890483	4890486	4890484	4890487	4890485
	2440mm x 1000mm x 4mm	4890434 🗖	4890435	4890438	4890436	4890440	4890437

# VISTELLE COLOUR RANGE

With six modern décor colours available in the range -Vistelle is a beautiful home renovation acrylic alternative to tiles and glass panels.

Style your home with Vistelle – and forget all the hassle!



# **VISTELLE INSTALLATION GUIDE**<sup>\*</sup>











# Vistelle is so easy and quick to install into any bathroom or vertical wall application - adding great value and style.

#### INSTALLATION MATERIALS:

- Neutral cure translucent silicone 1 x 300g tube per panel
- Double sided mounting tape 12mm wide - 8 metres of tape per panel

#### 1. TOOLS & MATERIALS:

• Power saw, jigsaw, drill, sandpaper, protective equipment, neutral cure silicone, a spatula and double sided tape.

#### 2. AREA PREPARATION:

• Ensure the walls are smooth, clean and dry. All substrate wall linings must be sealed at the joints with silicone or waterproofing compound.

#### 3. MEASURING & MARKING OUT:

• Measure the walls and mark up the panels.

#### 4. CUTTING:

- Use a circular or table saw with fine tooth blades for straight cuts.
- Use hole saws and twist drills for all openings.
- Use blunt drill bits when drilling Vistelle.
- Jigsaws with fine tooth blades can be used for short and curved cuts.
- Always use sacrificial material underneath Vistelle when cutting or drilling.

#### 5. EDGE FINISHING:

• All sawn edges must be sanded or planed smooth prior to installation of Vistelle panels.

#### 6. PANEL INSTALLATION:

- Scuff the rear colour surface with coarse scouring pad or 120 grit sandpaper.
- Apply a 6 mm bead of translucent neutral cure silicone in a wavy pattern between each tape strip.
- Run a bead of silicone on the rear of the panel around any holes or cut outs.
- Seal the joints with neutral cure wet area silicone. Once gap is filled, remove excess silicone using a soft flexible plastic spatula.
- After the silicone is applied, remove the outer protective film or masking tape in one continuous movement to achieve the best finish.
- \* Always refer to instructions contained in Vistelle box





## 100% Australian Made 100% Australian Owned



## DECORATIVE BATHROOM AND WALL PANELS

Other Products in the Vistelle Range: - Kitchen Splashbacks - Vanity Splashbacks

### AUSTRALIA

HEAD OFFICE

Ph: 1800 347 347 Fax: 07 3217 0295

# vistelle.com.au



© Copyright 2014 / Patent Pending

1. Oakmoore Pty Ltd ABN: 13 056 159 570 expressly disclaims any representations or warranties of any kind, whether express or implied, as to the accuracy, currency, completeness and/or the merchantability or fitness for a particular purpose of any information contained in or provided via this documentation and/or any service or product described or promoted in this document. 2. It is the customer's responsibility to thoroughly examine Vistelle by a qualified person, to determine whether it is suitable for the application it was purchased for. 3. The receiver of our products is fully responsible to check and to take into account possible third party's patent rights, as well as the existing laws in the country of installation prior to installing our product. 4. No liability may be derived from these images or statements nor from our free technical advice. 5. Due to the nature of the printing process, the colours depicted in this brochure may vary compared to the actual products' colour. 6. Printed colours and images are to be used as a guide only. 7. Oakmoore Pty Ltd reserves the right to change, add or remove colours and sizes without notice. 8. Vistelle is a registered trademark.

## More Choice From Special Orders



Order through the SPECIAL ORDERS Desk